

A Mystery Quilt "Meadow Breeze"

# By Pat Sloan for Aurifil Thread

Patterns Started In Feb 2010 Kits for the piecing still Available http://www.patsloan.biz

Find the patterns at www.PatSloan.com on the free pattern page

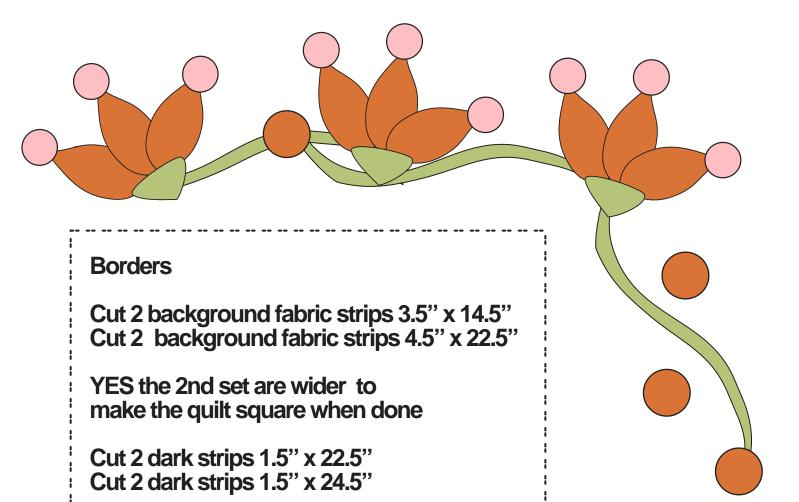
Each pattern is released late in the month, no specific date.

Be sure you are signed up for my newsletter at **www.PatSloan.com** on the right side bar to receive block release notices and more!

## Meadow Breeze Part 4 of 9

by Pat Sloan www.PatSloan.biz For AURIfil Thread www.Aurifil.com

Page 1



#### Sew on the borders!!

- -Sew the short background fabric borders to the top and bottom
- -Sew the long background fabric borders to the sides
- -Sew the short dark fabric borders to the top and bottom
- -Sew the long dark fabric borders to the sides

### Meadow Breeze Part 4 of 9

by Pat Sloan www.PatSloan.biz For AURIfil Thread www.Aurifil.com



# Meadow Breeze Part 4 of 9

by Pat Sloan www.PatSloan.biz For AURIfil Thread www.Aurifil.com

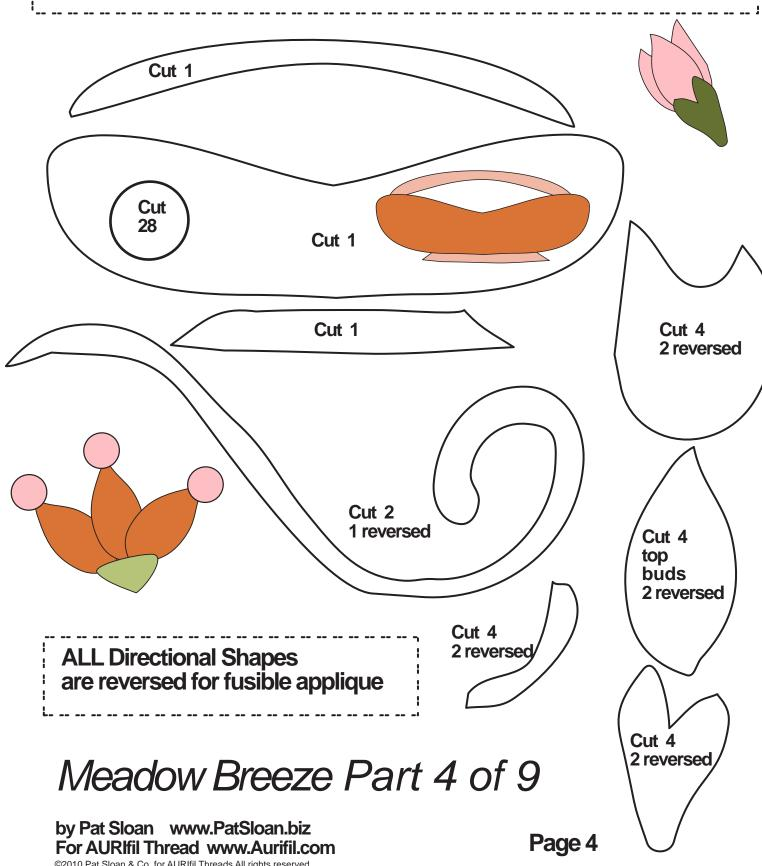
©2010 Pat Sloan & Co. for AURIfil Threads All rights reserved. This page may only be copied and distributed in whole and must include this notice.

Page 3

#### **Basket of Flowers**

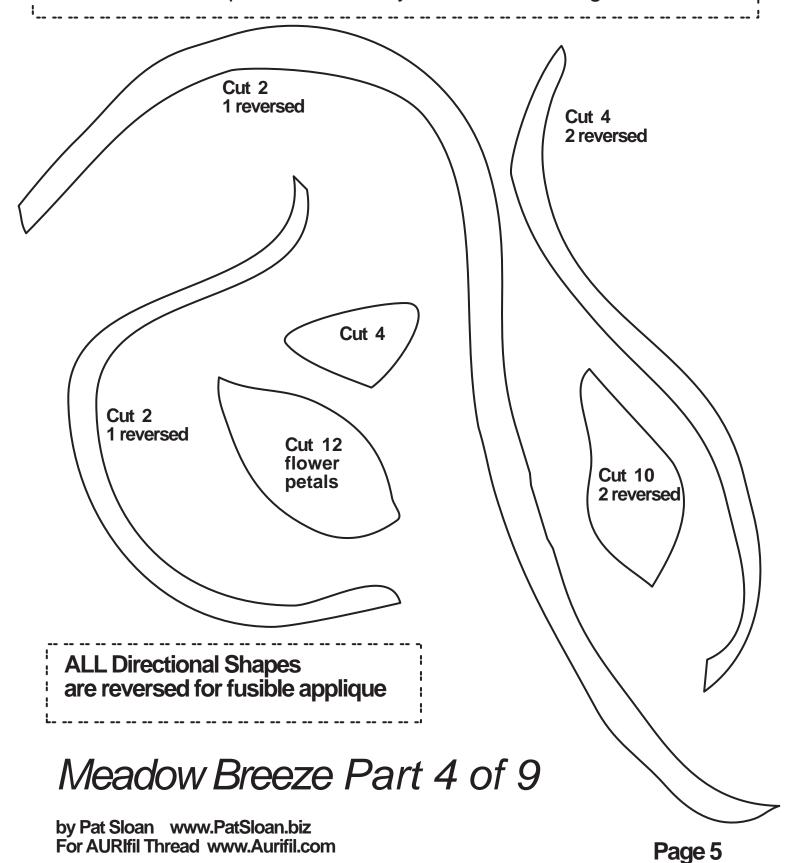
Follow the diagram to place the basket and vine sections.
Add the flowers and berries
I love berries!

**NOTE -** If using my kit please be frugal with the applique. Don't cut out of the center of the fabrics pieces in the kit or you won't have enough.



©2010 Pat Sloan & Co. for AURIfil Threads All rights reserved. This page may only be copied and distributed in whole and must include this notice.

**NOTE -** If using my kit please be frugal with the applique. Don't cut out of the center of the fabrics pieces in the kit or you won't have enough.



©2010 Pat Sloan & Co. for AURIfil Threads All rights reserved. This page may only be copied and distributed in whole and must include this notice.