

A Mystery Quilt "Meadow Breeze"

# By Pat Sloan for Aurifil Thread 36" x 36"

Patterns Started In Feb 2010
Kits for the piecing still Available http://www.patsloan.biz

Find the patterns at www.PatSloan.com on the free pattern page

Each pattern is released late in the month, no specific date.

Be sure you are signed up for my newsletter at **www.PatSloan.com** on the right side bar to receive block release notices and more!

## Meadow Breeze Part 7 of 9


by Pat Sloan www.PatSloan.biz For AURIfil Thread www.Aurifil.com

Page 1

#### Birds in the Air Block

Cut 2 light squares 7" x 7" Cut 6 light squares 3" x 3"

Cut 12 print squares 3" x 3"



### Make yourself some Half Square Triangles!

- -Draw a diagonal line on the back of your light 3" squares
- -Layer a light and dark square. Sew 1/4" on both sides of the line
- -Cut on the line
- -Press open
- -Trim each one so it is a 2.5" square (align the ruler's diagonal on the seam)

### -Make 12 HST

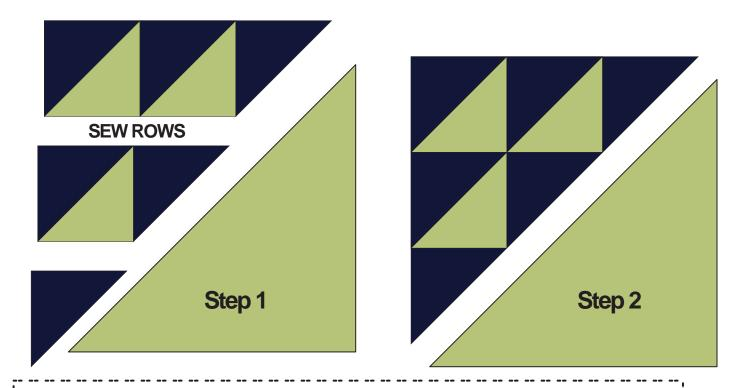
-Cut the remaining 6 squares that are 3" x 3" in half on the diagonal

-Cut the 2 large light squares in half on the diagonal

### Meadow Breeze Part 7 of 9

Page 2

by Pat Sloan www.PatSloan.biz For AURIfil Thread www.Aurifil.com




#### Assemble the Block

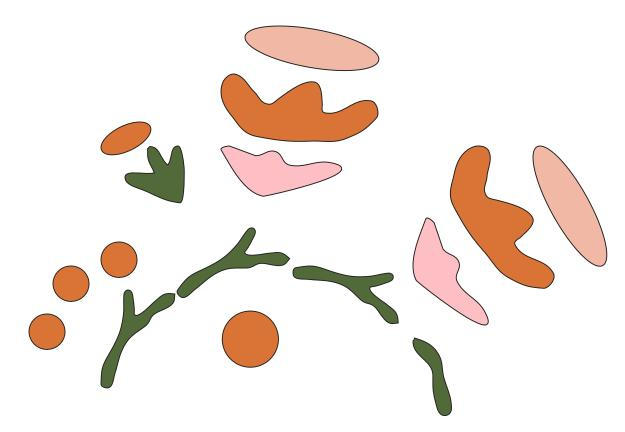
- Sew the blocks in Rows. Using the spare triangles to end the rows.
- -Sew the rows to each other
- -Sew the large light triangle to the pieced triangle.
- -Using your square ruler.. position the ruler diagonal line on the block's seam and trim the block to 6.5" x 6.5" square. You may need to trim 4 sides depending on your personal sewing style.
- -Make 4 Birds in the Air Blocks. Following the diagram on page 2 sew 2 blocks together and make 2 units (see page 1)

### Meadow Breeze Part 7 of 9

Page 3

by Pat Sloan www.PatSloan.biz For AURIfil Thread www.Aurifil.com

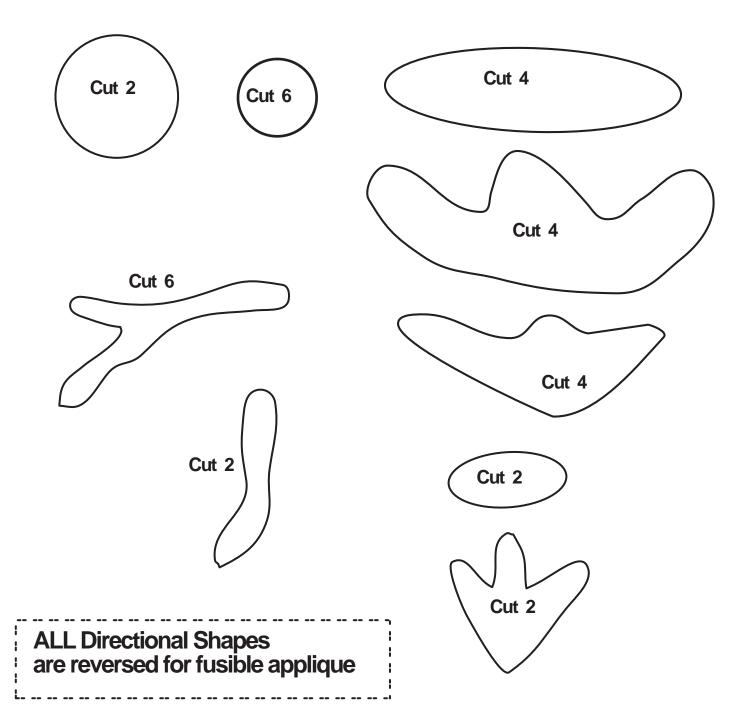




# Meadow Breeze Part 7 of 9

by Pat Sloan www.PatSloan.biz For AURIfil Thread www.Aurifil.com Page 4

**NOTE -** If using my kit please be frugal with the applique. Don't cut out of the center of the fabrics pieces in the kit or you won't have enough.



## Meadow Breeze Part 7 of 9

Page 5

by Pat Sloan www.PatSloan.biz
For AURIfil Thread www.Aurifil.com