# Aurifil 2016 Designer of the Month Quilt Layout



62" x 82"





I Love to Make Quilts.com

A site for Passionate Quilters Hosted by Pat Sloan

# Aurifil 2016 Designer of the Month Quilt Layout

## Supply List

- 2 1/2 yds of light. I used Vanilla Grunge by Moda
- 1 1/2 yd navy. I used Sunday Drive by Me!

## **Cutting Directions**

#### Light

- Cut 31 strips 2.5" x 18.5"
- Cut 24 strips 2" x 15.5"
- Cut 24 strips 2" x 12.5"

#### Navy

- Cut 24 strips 2" x 18.5"
- Cut 24 strips 2" x 15.5"
- Cut 20 squares 2.5" x 2.5"





I Love to Make Quilts.com

A site for Passionate Quilters Hosted by Pat Sloan

### **Sewing Directions**

#### Light

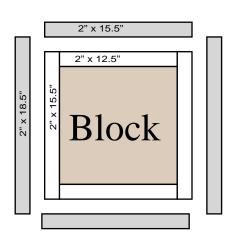
- Sew the 2" x 12.5" to the top & bottom
- Sew the 2" x 15.5" to the sides

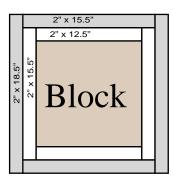
#### Navy

- Sew the 2" x 15.5" to the top & bottom
- Sew the 2" x 18.5" to the sides
- Make 12
- Measures 18.5" x 18.5" before sewing Into the quilt.

## Sashing Directions

- Alternate Navy squares and light 2.5" x 18.5" strips
- Make 5
- Measures 2.5" x 62.5"



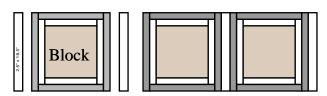


18.5" x 18.5"



### **Block Rows Directions**

- Alternate light 2.5" x 18.5" strips & a block
- Make 4
- Measures 18.5" x 62.5"
- Assemble the top following the diagram on the next page






I Love to Make Quilts.com

A site for Passionate Quilters Hosted by Pat Sloan

# Aurifil 2016 Designer of the Month Quilt Layout



62" x 82"



I Love to Make Quilts.com

A site for Passionate Quilters Hosted by Pat Sloan